



Compact-Line

Measuring wheel system MWE31

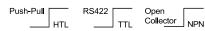
With spring bracket, contact force max. 15 N



With incremental or absolute encoder with clamping flange \emptyset 36 mm or \emptyset 40 mm.

Measuring wheel systems from Kübler are the ideal solution for reliable speed measurement, position detection and length measurement in applications with linear movements. These are recorded rotationally via the measuring wheel with attached encoder directly on the surface of the material to be measured and converted into linear data.

The compact MWE31 measuring wheel system with internal springs can be quickly and easily integrated into even the tightest installation spaces.













Features

· Simple and safe assembly

Measuring wheel system with internal springs to protect against unwanted influences for and by the springs. Encoder can be mounted on the spring bracket in 30° steps.

Wide range of encoders

Incremental Sendix encoder with a max. resolution of up to 2500 pulses/revolution as well as absolute encoders for different communication interfaces such as IO-Link for integration in Industry 4.0 concepts.

- Suitable measuring wheels for all measuring surfaces
 Circumference 200 mm measuring wheel coating available
 with 0-ring, smooth plastic or diamond knurl surface.
- Contact force up to max. 15 N

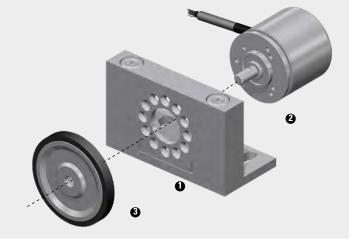
The integrated spring ensures a working range of the measuring wheel of up to 10 mm vertical to the measuring surface to compensate for tolerances.

Construction

Spring bracket: MWE30

2 Encoder: Clamping flange ø 36 mm or ø 40 mm

3 Measuring wheel: Circumference 200 mm





Compact-Line

Measuring wheel system MWE31

With spring bracket, contact force max. 15 N

Order code XX | 40 | X | X | XXXX 8.MWE31 1 2 1. with incremental encoder Type 0 Ø **8 6 0** 1 Encoder version Mounted encoder 1) 1 = incremental 40 = KIS40 incremental (other encoders on request) 2 Measuring wheel, circumference / coating 21 = 200 mm / diamond knurl (aluminum) Output circuit / supply voltage encoder 24 = 200 mm / plastic smooth (PU) see data sheet encoder 27 = 200 mm / 0-ring (NBR) (other measuring wheels on request) Type of connection see data sheet encoder Pulse rate see data sheet encoder

Order code 8.MWE31 | 2 2 1 | XX | XX X X X XXXX 0 with absolute encoder **8 9 0** Type Encoder version Mounted encoder 1) 2 = absolute **M1** = M3661 Analog 2 Measuring wheel, circumference / coating M3 = M3663آکک 21 = 200 mm / diamond knurl (aluminum) M8 = M3668CANopea 24 = 200 mm / plastic smooth (PU) M8 = M3668**⊘ IO**-Link 27 = 200 mm / 0-ring (NBR) (other measuring wheels on request) (other encoders on request) • Output circuit / supply voltage encoder see data sheet encoder **1** Type of connection see data sheet encoder (e) + (f) + (g) Interface specifications see data sheet encoder

Calculation of the linear resolution

	Me	Resolution (pulses/distance)			
Calculation	distance ppr	= Measuring wheel circumference Pulse number encoder	ppr distance	=	Pulse number encoder Measuring wheel circumference
Example Measuring wheel circumference = 200 mm Pulse number encoder = 1000 ppr	200 mm 1000 ppr	= 0.2 mm / puls	1000 ppr 200 mm	=	5 pulses / mm

¹⁾ Clamping flange 36 or 40 mm / shaft ø 6 mm - only relevant for ordering an encoder as a single component.



Compact-Line	Measuring wheel system MWE3	1	With spring bracket, contac	t force max. 15 N
Single components				Order no.
Spring bracket MWE30			ole with Kübler encoders: otal: Sendix Base KIS40, 3610	8.MWE30.121.00.0000.0000
		absolute:	Sendix F36xx, M36xx	8.MWE30.221.00.0000.0000
Measuring wheels		Option 2	circumference / coating	
		21 24 27	200 mm / diamond knurl (aluminum) 200 mm / plastic smooth (PU) 200 mm / O-ring (NBR70) (other measuring wheels on request)	8.0000.3215.0006 8.0000.3245.0006 8.0000.3275.0006
Evaluation				Order no.
Preset counter Codix 924	Multifunction device: - Tachometer with limit values - Position indicators with limit values - Time preset counter			6.924.01XX.XXX
Accessories				Order no.
O-rings	For measuring wheel circumference 200 mm			8.0000.7000.0067

Further accessories can be found at: kuebler.com/accessories Cables and connectors can be found at: kuebler.com/connection-technology

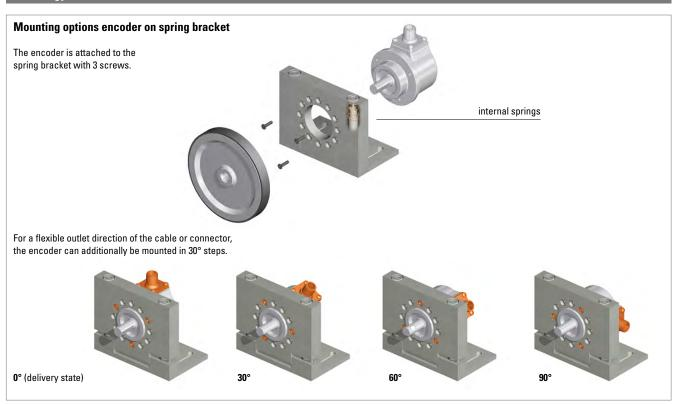


Compact-Line

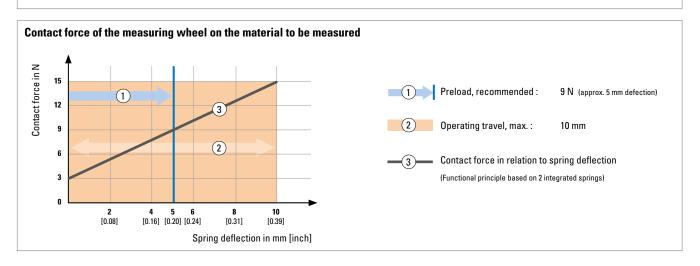
Measuring wheel system MWE31

With spring bracket, contact force max. 15 N

Technology in detail



Mounting on the application Install the MWE31 on the material to be measured in in such a way that the requested preload is obtained. (ideally approx. 5 mm of the spring deflection 2) The working range is from 0 mm (a) (equivalent to 3 N) to 10 mm (b) (equivalent to 15 N)





Compact-Line

Measuring wheel system MWE31

With spring bracket, contact force max. 15 N

Technical data

Mechanical characteristics spring bracket MWE30				
Materials	spring spring bracket	spring steel aluminum		
Weight		160 g		
Contact force, max.		15 N		
Operating travel, max.		10 mm		
Preload, recommended		9 N (at 5 mm spring deflection)		
Working temperature range		-20 °C +70°C [-40 °F +176 °F]		
Shock resistance acc. EN 60068-2-27		1000 m/s², 6 ms		
Vibration resistance acc. EN 60068-2-6		100 m/s², 55 2000 Hz		

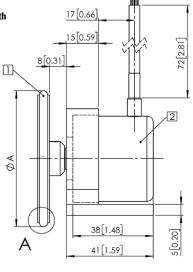
Approvals					
UL compliant in accordance with	File no. E224618				
CE compliant in accordance with EMC Directive RoHS Directive	2014/30/EU 2011/65/EU				
UKCA compliant in accordance with EMC Regulations RoHS Regulations	S.I. 2016/1091 S.I. 2012/3032				

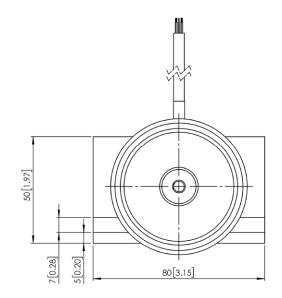
Dimensions

Dimensions in mm [inch]

Spring bracket MWE30 in combination with meeasuring wheel and encoder KIS40

- 1 Measuring wheel
- 2 Encoder
- 3 Fixing screw M4 x 6 for measuring wheel





Measuring wheel circumference	ø A mm [inch]		
200 mm	63.7 [2.52]		
6"	48.5 [1.91]		

D for measuring wheel with coating:



