

LED dual function displays

6 count modes with tachometer (DC)

Codix 52P



The Codix 52P is a voltage-powered pulse counter/ position display with 4 different count input modes and separate tachometer.

With separate inputs, for fast and slow count pulses, with 6-digit LED display for NPN, PNP input signals.



Supply voltage



DIN front bezel









Totalizer



tachometer





Position

Frequency meter HRA

Powerful

 Fast count and frequency input – input frequency max. 30 kHz (can be damped to 30 Hz for mechanical contacts).

- · Robust housing IP65 protected.
- · Very bright LED display, 8 mm high, 6 digits.
- Very accurate precise frequency measurement principle (HRA-High Rate Accuracy System)
 Frequencies up to 38 Hz are calculated using time-interval (period duration) measurement. Frequencies > 38 Hz are calculated using a special time base (gate time) measurement. A very high accuracy of < 0.1 % is achieved, even with very short gate times. The resulting measurement is available after a max. of 50 ms.
- Short start-up time detects input pulses just 16 msec after being switched on => no pulses are lost with a simultaneous motor start-up.

User-friendly and universal

- Large keys can also be operated when wearing gloves.
- Programming:
- Simple uniform menu-driven programming and operation.
- Possible to enter the programming also during operation with a confirmation prompt.
- Pressing the right key switches between displays.
- Individually programmable scaling: multiplication and division factor (0.0001...99.9999), to display corresponding engineering units, e.g. position in 1/10 mm and speed in RPM.
- · Separate factors for frequency- and pulse counting.
- 4 different count input modes for the position display:
 2-channel input for detecting count direction, difference or adding mode, quadrature x1, x2 or x4. 1 separate input for rotary speed and speed, display in 1/min or 1/sec.
- Inputs: as an alternative to the HTL inputs, devices are available with a 4 ... 30 V DC input level, for use as parallel displays to PLCs.

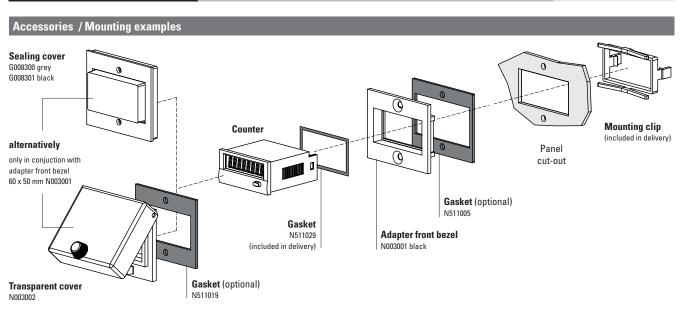
Order code 6.52P . 01 2 . 3 X (

a Input switching level 0 = Standard (HTL) A = 4 ... 30 V DC Delivery specification

- Counter
- · Mounting clip
- Front bezel for screw mounting (T008181) 56 x 40 mm [2.20 x 1.57"], panel cut-out 50 x 25 mm [1.97 x 0.98"]
- Front bezel for clip mounting (T008180) 53 x 28 mm [2.09 x 1.10"], panel cut-out 50 x 25 mm [1.97 x 0.98"]
- Gasket
- · Instruction manual, multilingual



LED dual function displays 6 count modes with tachometer (DC) Codix 52P



		Type / size	Description		Order no.	suitable gasket
Adapter front bezel		53 x 28 mm [2.09 x 1.10"]	for cut-out 50 x 25 mm [1.97 x 0.98"] to cut-out 45 x 22.2 mm [1.77 x 0.94"]	grey black anthracite	T008164 T008165 T008180	N511015
		56 x 40 mm [2.20 x 1.57"]	for cut-out 50 x 25 mm [1.97 x 0.98"] to cut-out 45 x 22.2 mm [1.77 x 0.94"] screw mounting	black anthracite	T008161 T008181	N511045
		72 x 36 mm [2.83 x 1.42"]	for cut-out 68 x 33 mm [2.68 x 1.30"] to cut-out 45 x 22.2 mm [1.77 x 0.94"]	black and silver anodised as set	162704Set	-
	L	60 x 50 mm [2.36 x 1.97"]	for cut-out 54 x 29 mm [2.13 x 1.14"] to cut-out 45 x 22.2 mm [1.77 x 0.94"] screw mounting	black	N003001	N511005
		48 x 48 mm [1.89 x 1.89"]	for cut-out 45 x 45 mm [1.77 x 1.77"] to cut-out 45 x 22.2 mm [1.77 x 0.94"]	black	T008883	-
Sealing cover IP65		K1	only in conjuction with adapter front bezel 60 x 50 mm N003001	transparent / grey transparent / black	G008300 G008301	-
Transparent cover IP65		1 Dv (mounted on bezel)	cover lockable, for cut-out 54 x 29 mm [2.13 x 1.14"], only in conjuction with adapter front bezel 60 x 50 mm N003001	transparent / black	N003002	N511019
Gasket counter			48 x 24 mm (for installation in adapter front bezel) 49 x 25 mm		N511029 N511034	
Mounting frame		cut-out 50 x 25 mm [1.97 x 0.98"]	via adapter T008180 for snap-on mounting on 35 mm [1.38"] top-hat DIN rail	chromated	G300004	-
Enclosure blind		48 x 24 mm [1.89 x 0.94"]	for cut-out 45 x 22.2 mm [1.77 x 0.94"] and cut-out 50 x 25 mm [1.97 x 0.98"]	anthracite	G003836	-
					incl. in delivery	

incl. in delivery



LED dual function displays 6 count modes with tachometer (DC) Codix 52P

Technical data

General technical da	ata	
Display		6 digits, red 7 segment LED display; 8 mm [0.32"] high
Data backup		EEPROM
Operating temperature	10 26 V DC > 26 30 V DC	-20 °C +65 °C [-4 °F +149 °F] -20 °C +55 °C [-4 °F +131 °F] (non-condensing)
Storage temperature		-25 °C +70 °C [-13 °F +158 °F]

Electrical characteristics	
Supply voltage	1030 VDC, with integrated reverse polarity protection
Current consumption	max. 40 mA

Mechanical characteristics	
Housing	front panel mount 48 x 24 mm [1.89 x 0.94"] acc. to DIN 43700; RAL 7021, dark grey
Protection	IP65 (front side)
Weight	approx. 50 g [1.76 oz]
Vibration resistance acc. to EN 60068-2-6	10 55 Hz / 1 mm [0.04"] / 30 min
Shock resistance acc. to EN 60068-2-27	100 G: 2 ms 10 G: 6 ms

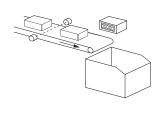
Inputs		
Polarity of inputs		programmable, NPN or PNP for all inputs
Input resistance		approx. $5~\text{k}\Omega$
Counting frequency 1)		max. 30 kHz, can be damped to 30 Hz
Display range	tachometer	1/min or 1/sec
Minimum pulse duration of reset input	f the	5 ms
Input switching level (HTL)	
	LOW	0 0.2 x U _B [V DC]
	HIGH	0.6 x U _B 30 V DC
Input switching level at 4.	30 V DC	
	LOW	0 2 V DC
	HIGH	4 30 V DC
Accuracy		< 0.1 %
		frequency meter, tachometer

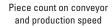
Approvals	
UL compliant in accordance with	File no. E128604
CE compliant in accordance with EMC Directive RoHS Directive	2014/30/EU 2011/65/EU
UKCA compliant in accordance with EMC Regulations RoHS Regulations	S.I. 2016/1091 S.I. 2012/3032

Applications for frequency and position display / totalizer

Position and rotary speed applications, e.g.

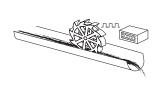
- OEM equipment or retrofitting to drilling machines
- OEM equipment on flow measuring plant, e.g. total flow and current flow
- Total piece count and pieces per minute, where the pulse counting occurs in the add/subtract mode, in order to deduct reject parts
- Production data acquisition: total piece count and production speed, or absolute distance traversed and current speed







Rotary speed and drilling depth



Flow rate and total volume

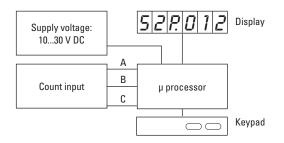


LED dual function displays

6 count modes with tachometer (DC)

Codix 52P

Block diagram



Terminal assignment



PIN	DC version
1	10 30 V DC
2	0 V GND
3	INP A (count)
4	INP B (count)
5	INP C (frequency)

Function of the inputs INP A, INP B, INP C

INP A and INP B:

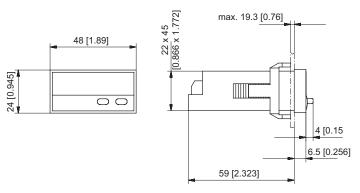
Two channel pulse input with 6 different count modes

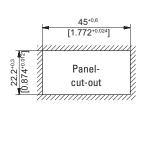
INP C

Frequency input, single channel

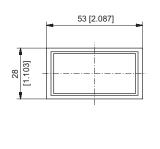
Dimensions

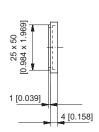
Dimensions in mm [inch]

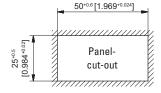




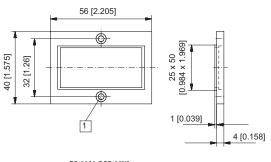
Front bezel for clip mounting (included in delivery)

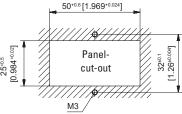






Front bezel for screw mounting (included in delivery)





1 Countersinking Af3, DIN 74